

Fort Frances

Police Services Board

Detachment Commander's Report



Reporting on

May 2022

Meeting Date

June 24, 2022

Police Services Board Report for Town of Fort Frances
2022/May

Public Complaints

Policy	0
Service	0
Conduct	0

Date information collected from Professional Standards Bureau Commander Reports: 2022-06-10

Data Source

Ontario Provincial Police, Professional Standards Bureau Commander Reports

- Includes all public policy, service and conduct complaints submitted to the Office of the Independent Police Review Director (OIPRD)

Secondary Employment

Daily Activity Reporting Patrol Hours

Total Hours	2022/May
Number of Cruiser Patrol Hours	268.50
Number of Motorcycle Patrol Hours	0.00
Number of Marine Patrol Hours	0.00
Number of ATV Patrol Hours	0.00
Number of Snowmobile Patrol Hours	0.00
Number of Bicycle Patrol Hours	0.00
Number of Foot Patrol Hours	6.00
Number of School Patrol Hours	3.75

Data source (Daily Activity Reporting System) date: 2022/06/04

Staffing Updates

Transfers:	Cst. Kevin Neufeld transferred into detachment May 30, 2022.
------------	--

Detachment: 2D - RAINY RIVER DISTRICT

Location code(s): 2D00 - RAINY RIVER DISTRICT

Area code(s): 2021 - Fort Frances

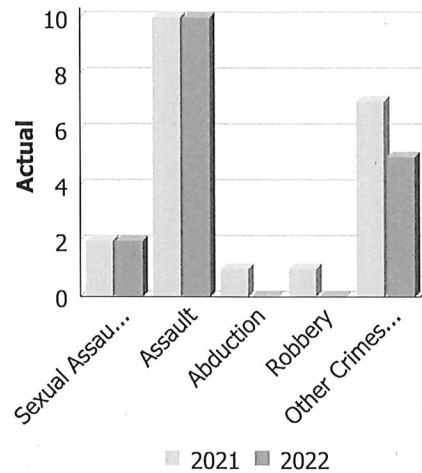
Report Generated by:
Coran, Tracey

Report Generated on:
10-Jun-22 9:27:13 AM
PP-CSC-Operational Planning-4300

Police Services Board Report for Town of Fort Frances
Records Management System
May - 2022

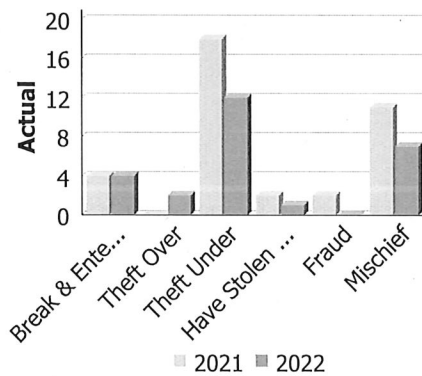
Violent Crime

Actual	May			Year to Date - May		
	2021	2022	% Change	2021	2022	% Change
Murder	0	0	--	0	0	--
Other Offences Causing Death	0	0	--	0	0	--
Attempted Murder	0	0	--	1	0	-100.0%
Sexual Assault	2	2	0.0%	7	7	0.0%
Assault	10	10	0.0%	54	59	9.3%
Abduction	1	0	-100.0%	1	0	-100.0%
Robbery	1	0	-100.0%	4	0	-100.0%
Other Crimes Against a Person	7	5	-28.6%	16	9	-43.8%
Total	21	17	-19.0%	83	75	-9.6%



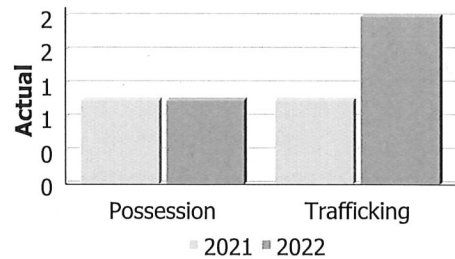
Property Crime

Actual	May			Year to Date - May		
	2021	2022	% Change	2021	2022	% Change
Arson	0	0	--	0	0	--
Break & Enter	4	4	0.0%	24	10	-58.3%
Theft Over	0	2	--	1	5	400.0%
Theft Under	18	12	-33.3%	70	80	14.3%
Have Stolen Goods	2	1	-50.0%	8	3	-62.5%
Fraud	2	0	-100.0%	15	8	-46.7%
Mischief	11	7	-36.4%	35	22	-37.1%
Total	37	26	-29.7%	153	128	-16.3%



Drug Crime

Actual	May			Year to Date - May		
	2021	2022	% Change	2021	2022	% Change
Possession	1	1	0.0%	7	4	-42.9%
Trafficking	1	2	100.0%	3	7	133.3%
Importation and Production	0	0	--	0	0	--
Total	2	3	50.0%	10	11	10.0%



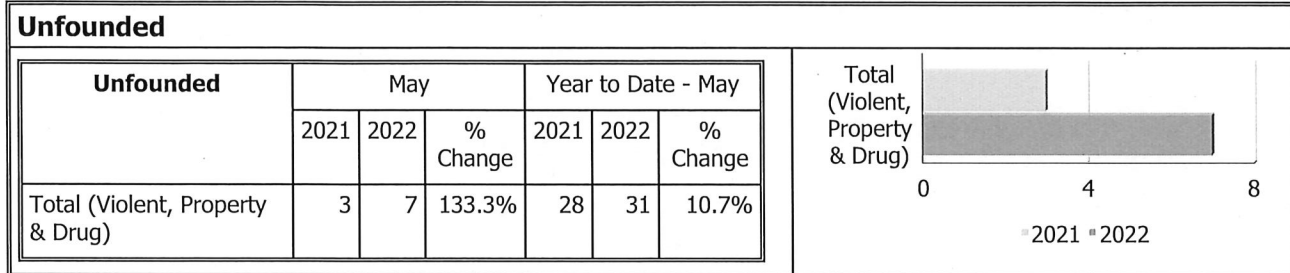
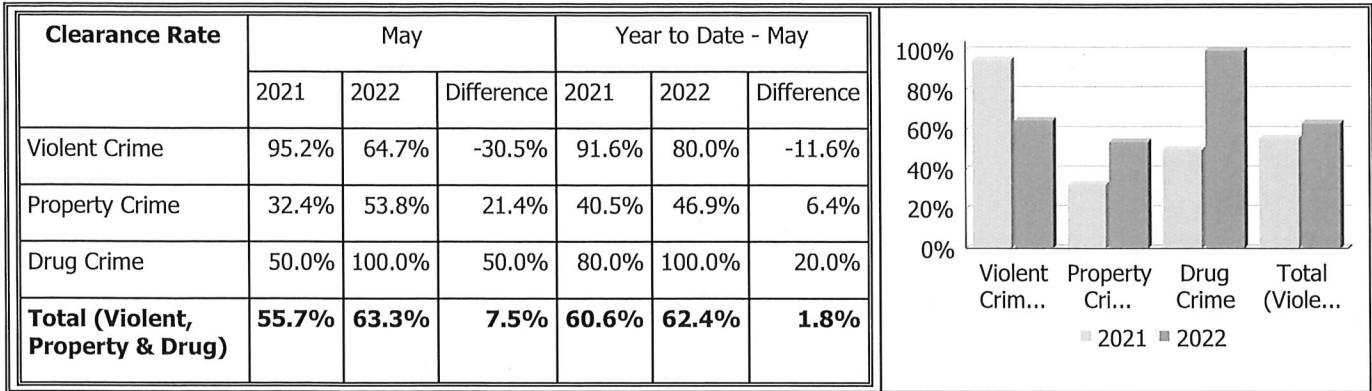
Clearance Rate

Detachment: 2D - RAINY RIVER DISTRICT
Location code(s): 2D00 - RAINY RIVER DISTRICT
Area code(s): 2021 - Fort Frances
Data source date: 2022/06/04

Report Generated by:
 Coran, Tracey

Report Generated on:
 10-Jun-22 9:16:20 AM
 PP-CSC-Operational Planning-4300

Police Services Board Report for Town of Fort Frances
Records Management System
May - 2022



Data contained within this report is dynamic in nature and numbers will change over time as the Ontario Provincial Police continue to investigate and solve crime.

Data Utilized

- Major Crimes
- Niche RMS All Offence Level Business Intelligence Cube

Detachment: 2D - RAINY RIVER DISTRICT
Location code(s): 2D00 - RAINY RIVER DISTRICT
Area code(s): 2021 - Fort Frances
Data source date: 2022/06/04

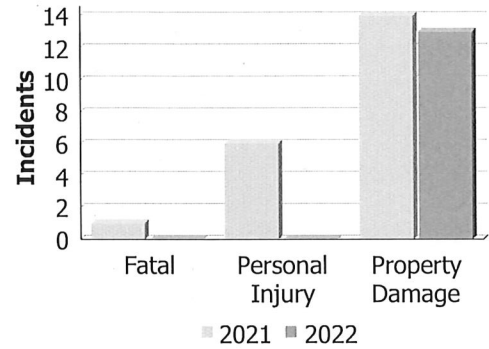
Report Generated by:
 Coran, Tracey

Report Generated on:
 10-Jun-22 9:16:20 AM
 PP-CSC-Operational Planning-4300

Police Services Board Report for Town of Fort Frances
Collision Reporting System
May - 2022

Motor Vehicle Collisions by Type

Incidents	May			Year to Date - May		
	2021	2022	% Change	2021	2022	% Change
Fatal	1	0	-100.0%	1	0	-100.0%
Personal Injury	6	0	-100.0%	8	5	-37.5%
Property Damage	14	13	-7.1%	85	95	11.8%
Total	21	13	-38.1%	94	100	6.4%



Data Utilized

- SQL online application reporting system – OPP CRS 2.3.09
- Collision Reporting System Business Intelligence Cube

Detachment: 2D - FORT FRANCES
Location code(s): 2D00-FORT FRANCES
Data source date: 2022/06/09

Report Generated by:
 Coran, Tracey

Report Generated on:
 10-Jun-22 9:31:46 AM
 PP-CSC-Operational Planning-4300