

Fort Frances

Police Services Board

Detachment Commander's Report



Reporting on

June – August 2022

Police Services Board Report for Town of Fort Frances
2022/Jun to 2022/Aug

Public Complaints

Policy	0
Service	0
Conduct	0

Date information collected from Professional Standards Bureau Commander Reports: 2022-09-20

Data Source

Ontario Provincial Police, Professional Standards Bureau Commander Reports

- Includes all public policy, service and conduct complaints submitted to the Office of the Independent Police Review Director (OIPRD)

Secondary Employment

Daily Activity Reporting Patrol Hours

Total Hours	2022/Jun to 2022/Aug
Number of Cruiser Patrol Hours	914.00
Number of Motorcycle Patrol Hours	0.00
Number of Marine Patrol Hours	11.00
Number of ATV Patrol Hours	0.00
Number of Snowmobile Patrol Hours	0.00
Number of Bicycle Patrol Hours	0.00
Number of Foot Patrol Hours	20.00
Number of School Patrol Hours	10.50

Data source (Daily Activity Reporting System) date: 2022/10/05

Staffing Updates

Recognition:	The following officers were recognized by their supervisors for effective policing, leadership, teamwork and professionalism. Cst. Coyle, Cst. Oster, Cst. Smith, Cst. Belluz, Cst. Penny-Copenace, Cst. Neufeld, Cst. Moore, Cst. Werner, Sgt. Bartlett and Cst. Dutton.
--------------	---

Detachment: 2D - RAINY RIVER DISTRICT

Location code(s): 2D00 - RAINY RIVER DISTRICT

Area code(s): 2021 - Fort Frances

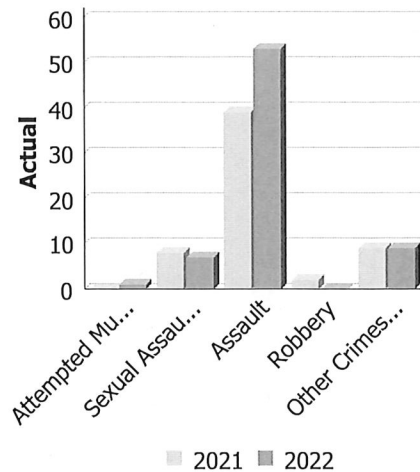
Report Generated by:
Coran, Tracey

Report Generated on:
20-Sep-22 8:49:17 AM
PP-CSC-Operational Planning-4300

Police Services Board Report for Town of Fort Frances
Records Management System
June to August - 2022

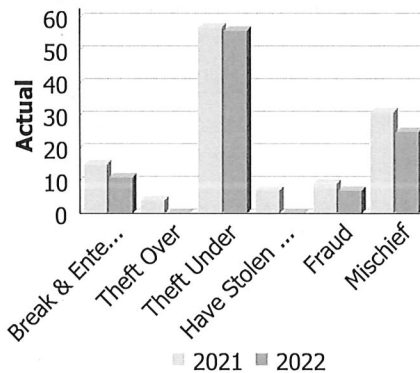
Violent Crime

Actual	June to August			Year to Date - August		
	2021	2022	% Change	2021	2022	% Change
Murder	0	0	--	0	0	--
Other Offences Causing Death	0	0	--	0	0	--
Attempted Murder	0	1	--	1	1	0.0%
Sexual Assault	8	7	-12.5%	16	15	-6.2%
Assault	39	53	35.9%	93	114	22.6%
Abduction	0	0	--	1	0	-100.0%
Robbery	2	0	-100.0%	6	0	-100.0%
Other Crimes Against a Person	9	9	0.0%	25	18	-28.0%
Total	58	70	20.7%	142	148	4.2%



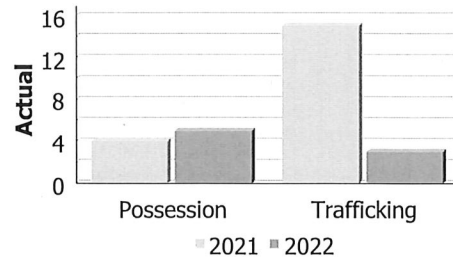
Property Crime

Actual	June to August			Year to Date - August		
	2021	2022	% Change	2021	2022	% Change
Arson	0	0	--	0	1	--
Break & Enter	15	11	-26.7%	39	21	-46.2%
Theft Over	4	0	-100.0%	5	6	20.0%
Theft Under	57	56	-1.8%	127	133	4.7%
Have Stolen Goods	7	0	-100.0%	15	3	-80.0%
Fraud	9	7	-22.2%	24	16	-33.3%
Mischief	31	25	-19.4%	66	52	-21.2%
Total	123	99	-19.5%	276	232	-15.9%



Drug Crime

Actual	June to August			Year to Date - August		
	2021	2022	% Change	2021	2022	% Change
Possession	4	5	25.0%	11	10	-9.1%
Trafficking	15	3	-80.0%	18	11	-38.9%
Importation and Production	0	0	--	0	0	--
Total	19	8	-57.9%	29	21	-27.6%



Detachment: 2D - RAINY RIVER DISTRICT
Location code(s): 2D00 - RAINY RIVER DISTRICT
Area code(s): 2021 - Fort Frances
Data source date: 2022/09/17

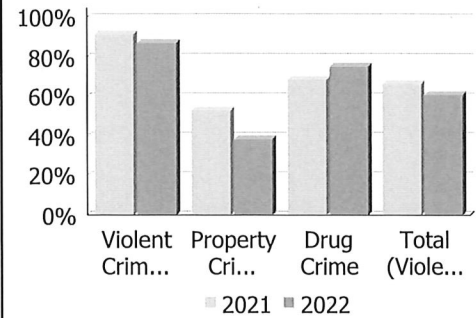
Report Generated by:
 Coran, Tracey

Report Generated on:
 19-Sep-22 3:44:15 PM
 PP-CSC-Operational Planning-4300

Police Services Board Report for Town of Fort Frances
Records Management System
June to August - 2022

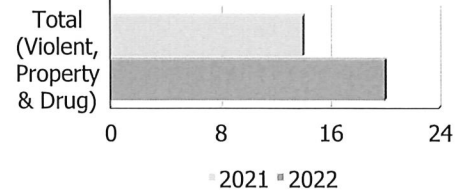
Clearance Rate

Clearance Rate	June to August			Year to Date - August		
	2021	2022	Difference	2021	2022	Difference
Violent Crime	91.4%	87.1%	-4.2%	91.6%	86.5%	-5.1%
Property Crime	52.8%	38.4%	-14.5%	46.4%	43.5%	-2.8%
Drug Crime	68.4%	75.0%	6.6%	72.4%	90.5%	18.1%
Total (Violent, Property & Drug)	66.4%	60.9%	-5.5%	63.5%	63.1%	-0.4%



Unfounded

Unfounded	June to August			Year to Date - August		
	2021	2022	% Change	2021	2022	% Change
Total (Violent, Property & Drug)	14	20	42.9%	42	59	40.5%



Data contained within this report is dynamic in nature and numbers will change over time as the Ontario Provincial Police continue to investigate and solve crime.

Data Utilized

- Major Crimes
- Niche RMS All Offence Level Business Intelligence Cube

Detachment: 2D - RAINY RIVER DISTRICT
Location code(s): 2D00 - RAINY RIVER DISTRICT
Area code(s): 2021 - Fort Frances
Data source date: 2022/09/17

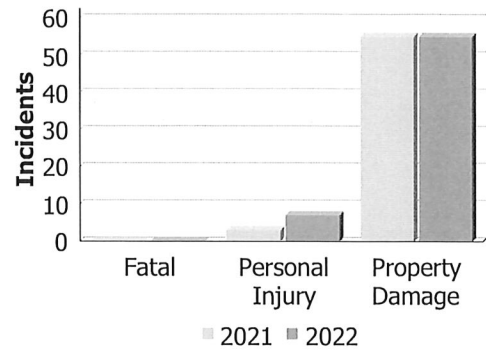
Report Generated by:
 Coran, Tracey

Report Generated on:
 19-Sep-22 3:44:15 PM
 PP-CSC-Operational Planning-4300

Police Services Board Report for Town of Fort Frances
Collision Reporting System
June to August - 2022

Motor Vehicle Collisions by Type

Incidents	June to August			Year to Date - August		
	2021	2022	% Change	2021	2022	% Change
Fatal	0	0	--	1	0	-100.0%
Personal Injury	3	7	133.3%	11	12	9.1%
Property Damage	55	55	0.0%	140	150	7.1%
Total	58	62	6.9%	152	162	6.6%



Data Utilized

- SQL online application reporting system – OPP CRS 2.3.09
- Collision Reporting System Business Intelligence Cube

Detachment: 2D - FORT FRANCES

Location code(s): 2D00-FORT FRANCES

Data source date:

2022/09/12

Report Generated by:

Coran, Tracey

Report Generated on:

13-Sep-22 10:58:41 AM

PP-CSC-Operational Planning-4300