

# **Fort Frances**

## **Police Services Board**

### **Detachment Commander's Report**



Reporting on  
**February – April 2020**

**Meeting Date**

**May 22, 2020**



**Police Services Board Report for Town of Fort Frances**  
**2020/Feb to 2020/Apr**

<b>Public Complaints</b>	
Policy	0
Service	0
Conduct	1

**Date information collected from Professional Standards Bureau Commander Reports:** 2020-05-13

**Data Source**

Ontario Provincial Police, Professional Standards Bureau Commander Reports

- Includes all public policy, service and conduct complaints submitted to the Office of the Independent Police Review Director (OIPRD)

<b>Secondary Employment</b>
No new requests, authorizations.

<b>Daily Activity Reporting Patrol Hours</b>	
<b>Total Hours</b>	<b>2020/Feb to 2020/Apr</b>
Number of Cruiser Patrol Hours	746.50
Number of Motorcycle Patrol Hours	0.00
Number of Marine Patrol Hours	0.00
Number of ATV Patrol Hours	4.00
Number of Snowmobile Patrol Hours	11.00
Number of Bicycle Patrol Hours	0.00
Number of Foot Patrol Hours	109.50
Number of School Patrol Hours	14.00

**Data source (Daily Activity Reporting System) date:** 2020/05/08

<b>Staffing Updates</b>	
Transfers:	D/Cst. Chuck MacDonald transferred to Shabaqua Detachment in April of 2020.
Other:	Sgt. Lizotte is on a TAA in Greenstone 30Mar20-25Sep20, Sgt. Mills will be supervising Atikokan Detachment . Cst. Davis is on a TAA in Pickle Lake 13Apr20-12Jul20, Cst. Beaudry will be filling in for him in Atikokan. Two Civilian Special Constables - Crystal Skrien and Aaron Green were hired as Court Officers they both started in March. Cst. Melinda Mills is working as a Community Mobilization Officer along with Christie Cousineau from Canadian Mental Health. Three recruits arrived to the Rainy River District Detachment in February of 2020.

**Detachment:** 2D - RAINY RIVER DISTRICT

**Location code(s):** 2D00 - RAINY RIVER DISTRICT

**Area code(s):** 2021 - Fort Frances

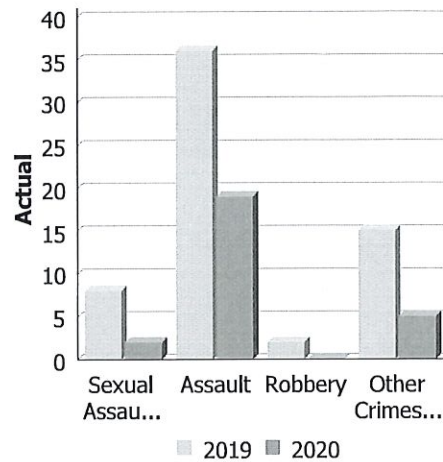
**Report Generated by:**  
Coran, Tracey

**Report Generated on:**  
13-May-20 3:01:32 PM  
PP-CSC-Operational Planning-4300

**Police Services Board Report for Town of Fort Frances**  
**Records Management System**  
**February to April - 2020**

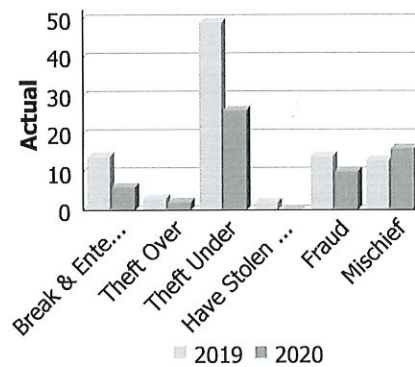
**Violent Crime**

Actual	February to April			Year to Date - April		
	2019	2020	% Change	2019	2020	% Change
Murder	0	0	--	0	0	--
Other Offences Causing Death	0	0	--	0	0	--
Attempted Murder	0	0	--	0	0	--
Sexual Assault	8	2	-75.0%	9	4	-55.6%
Assault	36	19	-47.2%	40	31	-22.5%
Abduction	0	0	--	0	0	--
Robbery	2	0	-100.0%	2	0	-100.0%
Other Crimes Against a Person	15	5	-66.7%	18	7	-61.1%
<b>Total</b>	<b>61</b>	<b>26</b>	<b>-57.4%</b>	<b>69</b>	<b>42</b>	<b>-39.1%</b>



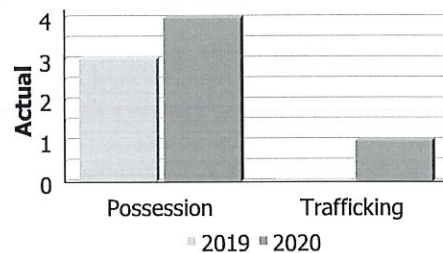
**Property Crime**

Actual	February to April			Year to Date - April		
	2019	2020	% Change	2019	2020	% Change
Arson	0	0	--	0	0	--
Break & Enter	14	6	-57.1%	18	8	-55.6%
Theft Over	3	2	-33.3%	5	2	-60.0%
Theft Under	49	26	-46.9%	70	29	-58.6%
Have Stolen Goods	2	0	-100.0%	2	0	-100.0%
Fraud	14	10	-28.6%	21	14	-33.3%
Mischief	13	16	23.1%	18	20	11.1%
<b>Total</b>	<b>95</b>	<b>60</b>	<b>-36.8%</b>	<b>134</b>	<b>73</b>	<b>-45.5%</b>



**Drug Crime**

Actual	February to April			Year to Date - April		
	2019	2020	% Change	2019	2020	% Change
Possession	3	4	33.3%	3	6	100.0%
Trafficking	0	1	--	0	1	--
Importation and Production	0	0	--	0	0	--
<b>Total</b>	<b>3</b>	<b>5</b>	<b>66.7%</b>	<b>3</b>	<b>7</b>	<b>133.3%</b>



**Clearance Rate**

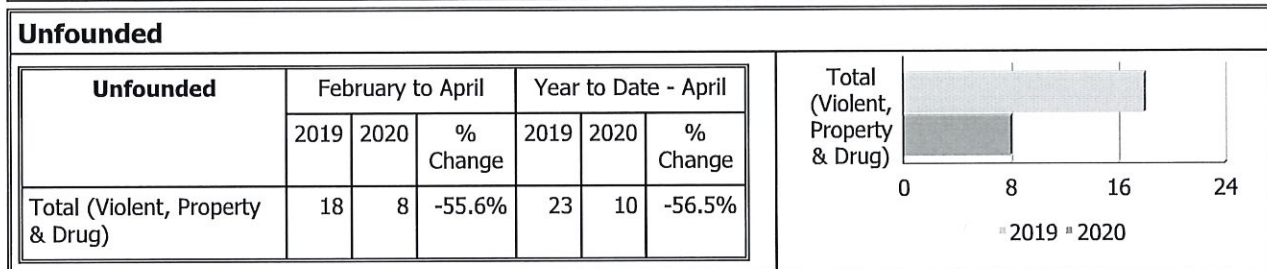
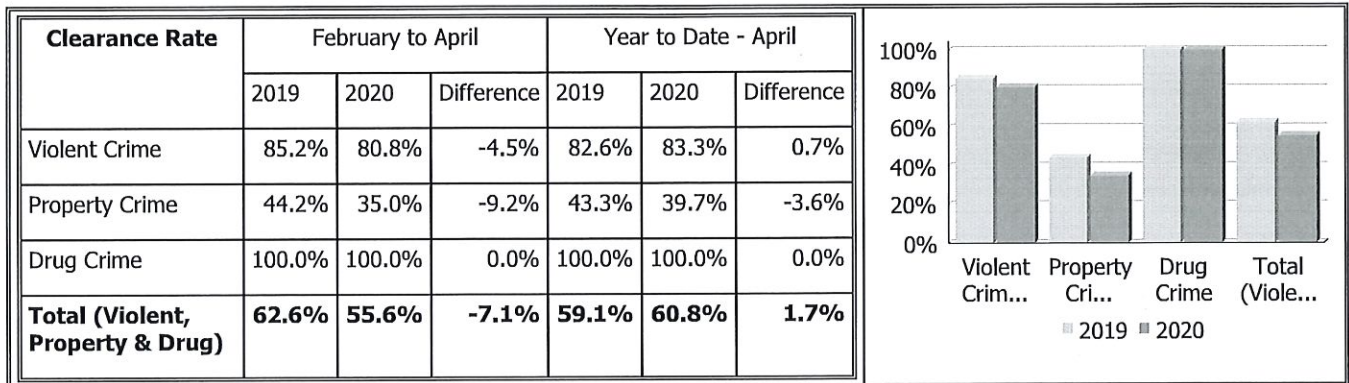
**Detachment:** 2D - RAINY RIVER DISTRICT  
**Location code(s):** 2D00 - RAINY RIVER DISTRICT  
**Area code(s):** 2021 - Fort Frances  
**Data source date:** 2020/05/09

**Report Generated by:**  
 Coran, Tracey

**Report Generated on:**  
 11-May-20 9:10:02 AM  
 PP-CSC-Operational Planning-4300



**Police Services Board Report for Town of Fort Frances**  
**Records Management System**  
**February to April - 2020**



Data contained within this report is dynamic in nature and numbers will change over time as the Ontario Provincial Police continue to investigate and solve crime.

**Data Utilized**

- Major Crimes
- Niche RMS All Offence Level Business Intelligence Cube

**Detachment:** 2D - RAINY RIVER DISTRICT  
**Location code(s):** 2D00 - RAINY RIVER DISTRICT  
**Area code(s):** 2021 - Fort Frances  
**Data source date:** 2020/05/09

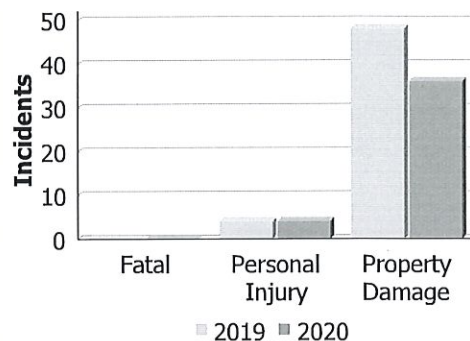
**Report Generated by:**  
 Coran, Tracey

**Report Generated on:**  
 11-May-20 9:10:02 AM  
 PP-CSC-Operational Planning-4300

**Police Services Board Report for Town of Fort Frances**  
**Collision Reporting System**  
**February to April - 2020**

**Motor Vehicle Collisions by Type**

Incidents	February to April			Year to Date - April		
	2019	2020	% Change	2019	2020	% Change
Fatal	0	0	--	0	1	--
Personal Injury	4	4	0.0%	5	5	0.0%
Property Damage	48	36	-25.0%	63	58	-7.9%
<b>Total</b>	<b>52</b>	<b>40</b>	<b>-23.1%</b>	<b>68</b>	<b>64</b>	<b>-5.9%</b>



**Data Utilized**

- SQL online application reporting system – OPP CRS 2.3.09
- Collision Reporting System Business Intelligence Cube

**Detachment:** 2D - FORT FRANCES  
**Location code(s):** 2D00-FORT FRANCES  
**Data source date:** 2020/05/11

**Report Generated by:**  
 Coran, Tracey

**Report Generated on:**  
 12-May-20 9:56:41 AM  
 PP-CSC-Operational Planning-4300

Starting Year	2020
Starting Month	Feb
Ending Month	April

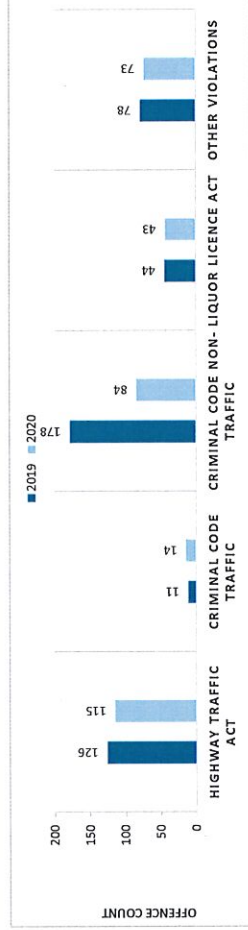
## Police Services Board Report for Fort Frances

### Integrated Court Offence Network

Feb to April - 2020


#### Criminal Code and Provincial Statutes Charges Laid

Offence Count	Feb to April - 2020		Year to Date - April	
	2019	2020	% Change	% Change
Highway Traffic Act	126	115	-8.7%	-14.5%
Criminal Code Traffic	11	14	27.3%	11.8%
Criminal Code Non-Traffic	178	84	-52.8%	-49.4%
Liquor Licence Act	44	43	-2.3%	17.4%
Other Violations	78	73	-6.4%	-2.1%
<b>All violations</b>	<b>437</b>	<b>329</b>	<b>-24.7%</b>	<b>-24.7%</b>



#### Traffic Related Charges

Offence Count	Feb to April - 2020		Year to Date - April	
	2019	2020	% Change	% Change
Speeding	4540	45	-99.0%	-7.8%
Seatbelt	1	2	100.0%	100.0%
Impaired	9	12	33.3%	6.7%
Distracted	7	3	-57.1%	-66.7%



Integrated Court Offence Network data is updated on a monthly basis: Data could be as much as a month and a half behind

#### Data Utilized

Ministry of Attorney General, Integrated Court Offence Network  
Integrated Court Offence Network Business Intelligence Cube

Detachment:	RRDD
Data Source Date:	19-May-20
Report Generated On:	19/05/20
Report Generated By:	Insp SCHMIDT

## Crime statistics

Ontario Provincial Police

*Report Description:* Town of Fort Frances Feb - Apr 2020

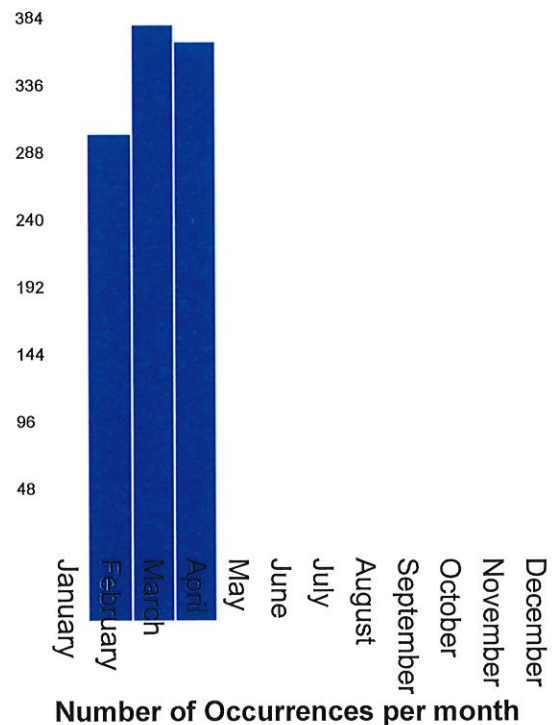
Printed: May 12, 2020 at 10:12 by #9990016 CORAN, T.

### Daily and hourly occurrences

	SUNDAY	MONDAY	TUESDAY	WEDNESDAY	THURSDAY	FRIDAY	SATURDAY	UNKNOWN	TOTAL
NUMBER OF EVENTS ->	144	163	154	171	129	131	153	13	1058
0:00 TO 3:59	21	23	12	19	13	18	28		134
4:00 TO 7:59	14	10	7	1	11	5	11		59
8:00 TO 11:59	27	43	30	36	16	24	21		197
12:00 TO 15:59	36	47	42	49	40	30	30		274
16:00 TO 19:59	21	28	38	33	28	27	31		206
20:00 TO 23:59	25	12	25	33	21	27	32		175
UNKNOWN HOUR								13	13

### Breakdown by month:

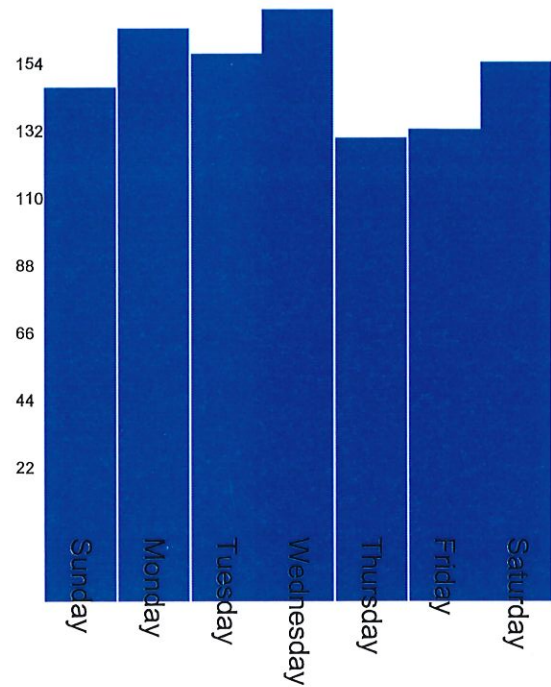
Month	Number of Occurrences	Percent of Total
January	2	0.2%
February	299	28.3%
March	377	35.6%
April	365	34.5%
May	0	0.0%
June	0	0.0%
July	0	0.0%
August	0	0.0%
September	1	0.1%
October	0	0.0%
November	1	0.1%
December	0	0.0%
Unknown	13	0.0%
<b>Total</b>	<b>1058</b>	<b>100%</b>



### Breakdown by day of the week:



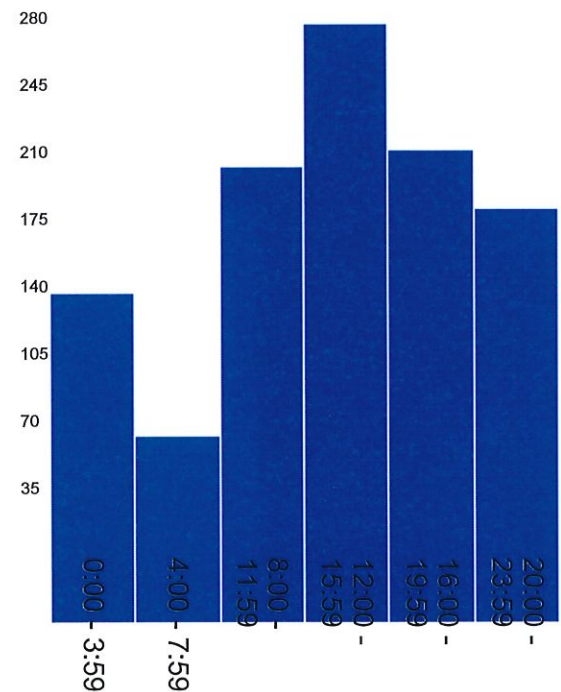
<b>Weekday</b>	<b>Number of Occurrences</b>	<b>Percent of Total</b>
Sunday	144	13.6%
Monday	163	15.4%
Tuesday	154	14.6%
Wednesday	171	16.2%
Thursday	129	12.2%
Friday	131	12.4%
Saturday	153	14.5%
Unknown	13	1.2%
<b>Total</b>	<b>1058</b>	<b>100%</b>



Number of Occurrences per weekday

**Breakdown by time of day:**

<b>Time of Day</b>	<b>Number of Occurrences</b>	<b>Percent of Total</b>
0:00 - 3:59	134	12.7%
4:00 - 7:59	59	5.6%
8:00 - 11:59	197	18.6%
12:00 - 15:59	274	25.9%
16:00 - 19:59	206	19.5%
20:00 - 23:59	175	16.5%
Unknown	13	1.2%
<b>Total</b>	<b>1058</b>	<b>100%</b>



Number of Occurrences per time of day